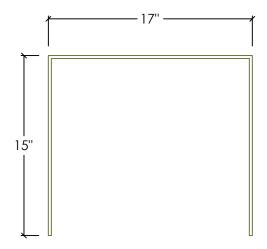
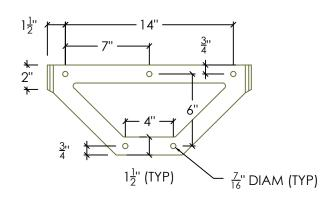
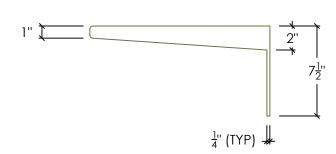
PLAN VIEW



FRONT ELEVATION



SIDE ELEVATION





PRODUCT:	SINK CARRIER (14" BASIN)
SKU:	FSB-R14-CAR

SCALE: 1-1/2" = 1'-0"

DRAWN BY: DA